Hamilton Manufacturing Corporation

1026 Hamilton Dr. Holland, OH 43528 • Phone: 419-867-4858/800-837-5561 • Fax: 419-867-4857 • www.hamiltonmfg.com

Gold Line® 1200FL Changer Operational Manual

Document #101-0087 10/17/06

TABLE OF CONTENTS

I. INTRODUCTION	4
II. INSTALLATION	5
MOUNTING	5
ELECTRICAL	6
III. MAINTENANCE	7
HOPPER	7
VALIDATOR	7
STACKER	
CONTROLLER	7
IV. PARTS	8
Cabinet Assembly Part List	8
Cabinet Assembly Part Diagram	
Internal Part List	
Internal Parts Diagram	11
APPENDIX A-MAIN HARNESS	12
APPENDIX B-BILL DENOMINATION MYLAR INSTALLATION	13

ABOUT THIS MANUAL

This manual will provide the operator with important information about installing and maintaining the 1200FL Changer. General information is provided for the Hopper, Validator, Stacker, and Controller. However, if additional information is needed for these components, please refer to the appropriate manual. To obtain assistance from the manufacturer, please call (800) 837-5561 or (419) 867-4858.

When calling for assistance, it is very important to have serial numbers readily available. Please take the time to record these numbers in the spaces provided.

1200FL SERIAL #	
VALIDATOR SERIAL#	
STACKER SERIAL#	
HOPPER SERIAL #	
CONTROLLER SERIAL #	
KEY / LOCK #	-

Please complete the warranty card, which was included with your changer, and return it to the manufacturer.

I. INTRODUCTION

The Gold Line® 1200FL Front Load Series Changers have been redesigned to accommodate a variety of options. You may choose from the Hamilton STA or XE Validators, or Coinco®, Mars® or Cashcode® manufactured bill acceptors. The option of coin acceptance is now available for these machines using either a Slugbuster® or IDX® Coin Acceptor. The Audit Pro 2000 is also an option to program a variety of payout combinations and offers auditing capabilities and with the thermal printer, complete transaction reporting.

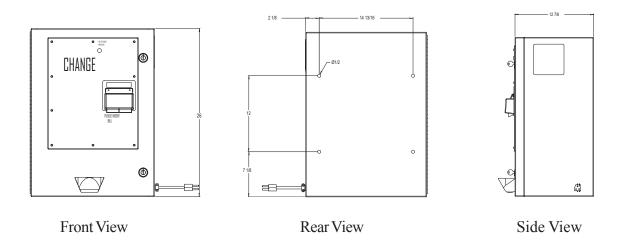
The 1200FL-S features an all stainless steel cabinet and two heavy duty Medeco® plug locks for rugged durability and added security. The 1200FL-C is our carbon steel model with the same features and options as the 1200FL-S.

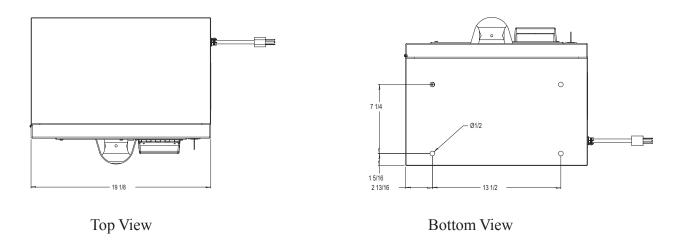
II. INSTALLATION

MOUNTING

Cabinets are pre-drilled for wall mounting or mounting on an optional base. Bases are pre-drilled for securing to the floor. Do not use leveling screws when fastening to the floor. Changers mounted on bases should be securely fastened to both the floor and the wall. Fasteners to be used should be recommended by your engineer as to strength and suitability for floor and wall composition. Hamilton will not be responsible for injury due to improper installation.

CABINET: 26"H x 19-1/8"W x 12-7/8"D





ELECTRICAL

This currency changer operates on 120 VAC, 60 Hz. This changer uses a 5 AMP circuit breaker. Unit may be hard-wired with conduit if desired.

A GROUND FAULT INTERRUPTER IS REQUIRED. The recommended Ground Fault Interrupter should have the following specifications:

- 120 VAC
- 15 AMP
- 6-10mA trip level
- Should <u>not</u> trip when power is removed from circuit.

III. MAINTENANCE



CAUTION! Do not use oil, grease or solvents on any part of this changer except as clearly specified in this manual, the hopper manual, the validator manual or the stacker manual.

HOPPER

Any lubrication in the hopper can result in a faulty payout. Clean hopper once every month. Empty coins and vacuum. Use a soft brush to loosen dirt. (Refer to hopper manual for details on maintenance.)

VALIDATOR

Refer to the validator manual for lubrication instructions and all other information. THE VALIDATOR SHOULD BE SERVICED ANNUALLY TO MAINTAIN MAXIMUM PERFORMANCE. THIS WORK SHOULD ONLY BE DONE BY A TRAINED TECHNICIAN.

STACKER

Refer to the stacker manual for lubrication instructions and all other information.

CONTROLLER

The microprocessor based Hamilton C2000 Controller monitors the systems of the 1200FL-C and 1200FL-S Bill Changers. If a problem is detected, the controller will shut down and display the appropriate error code. (Refer to the C2000 Operation Manual for error codes.)

The twelve DIP switches located near the computer reset button select the payback of coins on multi-hopper change units. There is no need to change these switch settings on a typical model 1200FL-S or 1200FL-C bill to quarter changer, they are set to the payout arranged when the order was placed with Hamilton. Included with this particular model changer. Please remember that the coin hoppers may not have the proper coin wheel. These switches are to remain in positions set at the factory unless you are not satisfied with the current payout setting. If none of these settings are suitable to your needs, contact Hamilton Mfg. for assistance. YOU MUST HAVE THE CONTROLLER MODEL NUMBER READY.

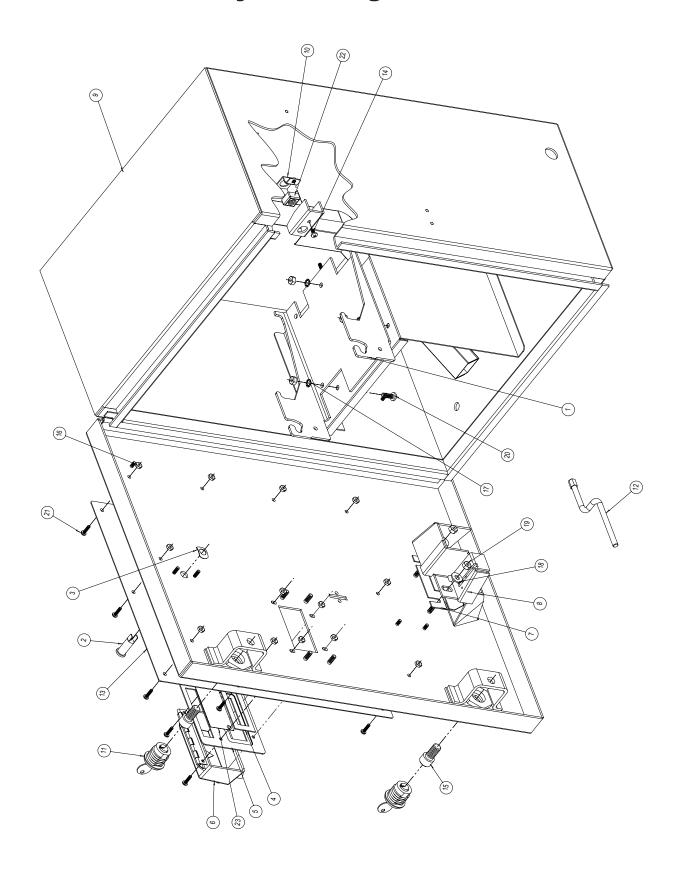
IV. PARTS

Cabinet Assembly Part List

See page 9 for the corresponding diagram.

INDEX #	PART #	DESCRIPTION	QTY.
1	11-0033	HOPPER SUPPORT	1
2	47-0080	OUT OF SERVICE LIGHT	1
3	47-0080A	TINNERMAN SPEED NUT	1
4	60-0282	HV SLIDER	1
5	60-0284	HV FACE PLATE	1
6	60-0318A	RAINSHIELD ASSM.	1
7	60-0359	FLIPPER, ACW ACCESS SHIELD	1
8	60-2217	ACCESS SHIELD, 1200FL	1
9	61-2145	CABINET, 1200FL-S	1
10	61-2153	LOCK BRACKET	2
11	63-5002	LOCK PAIR COMPLETE	1
12	63-5040	LOCK CRANK	1
13	63-5107	LEXAN, 1200FL	1
14	90-0148	SCREW, #10-24 X 3/8	2
15	90-0275	BOLT, LOCK	2
16	90-0321	NUT, #8 NYLON	13
17	90-0403	WASHER, #1/4 INTERNAL LOCK	3
18	90-0429	WASHER, 1/4 X 3/4	2
19	90-0331	NUT, #1/4-21	5
20	90-0334	SCREW, #1/4-20 X 3/4 P.H.	3
21	90-0517	STUD, #8-32 X 5/8 BALL	13
22	90-9060	NUT, 1/2-13 SQUARE	2
23	96-0096	ACETATE PRICE PACK	3

Cabinet Assembly Part Diagram

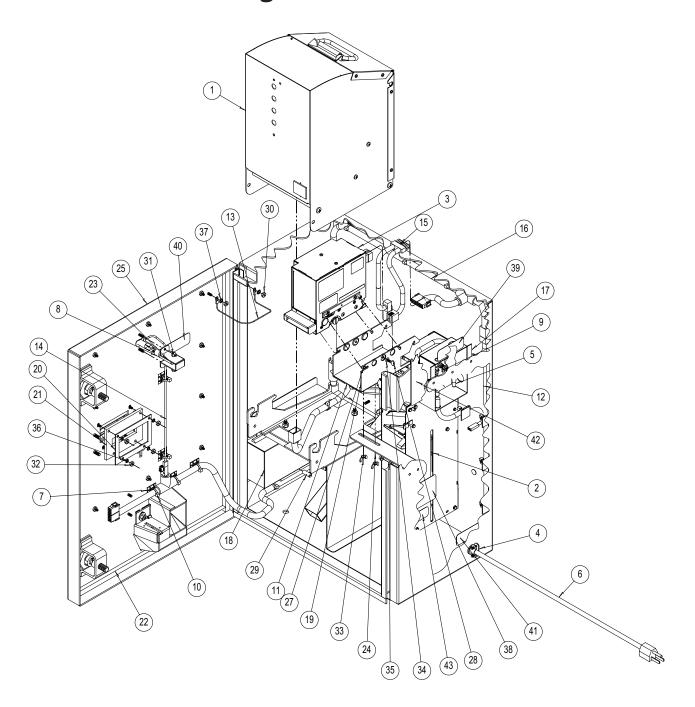


Internal Part List

See page 11 for the corresponding diagram.

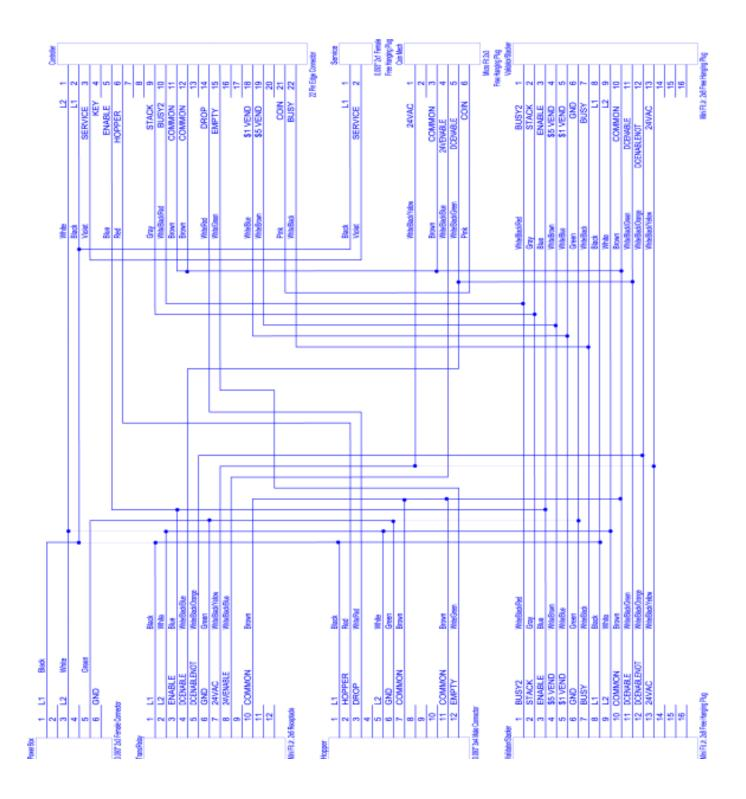
		QTY.
11-0100	HOPPER, QUARTER	1
36-0036	STACKER, SINGLE	1
46-4000	XE VALIDATOR	1
47-0029	CONDUIT CONNECTION	1
47-0200	WIRE NUT, YELLOW	2
47-0217	LINE CORD, VENDING	1
47-0232	CLAMP CABLE PANDUIT	17
47-0261	SLEEVING, BLACK 1/2"	0.25
47-0269	RING TERMINAL	1
47-0275	CABLE TIE, 6"	18
		1
		1
		1
		1
		1
		1
		1
		1
		1 1
		1
		1
	·	7.5
	· · · · · · · · · · · · · · · · · · ·	1
		1
		1
		3
		2
		1
		1
		4
		6
		4
	·	2
		1
		2
000=10		4
		6
		1
		1 1
		1 1
		1 1
		1
		1 1
	46-4000 47-0029 47-0200 47-0217 47-0232 47-0261 47-0269	46-4000 XE VALIDATOR 47-0029 CONDUIT CONNECTION 47-0200 WIRE NUT. YELLOW 47-0217 LINE CORD. VENDING 47-0232 CLAMP CABLE PANDUIT 47-0261 SLEEVING, BLACK 1/2" 47-0269 RING TERMINAL 47-0275 CABLE TIE, 6" 48-0006A HEATER ASSEMBLY 48-0050 HARNESS, POWER BOX EXTENSION 48-0051B HARNESS, MEDIUM EMPTY 48-3107 HARNESS, MEDIUM EMPTY 48-3132 HARNESS, MAIN 1200FL 49-1022CLR POWER BOX, 5 AMP 49-2000A CONTROLLER, C2000 60-0115 BRACKET, VALIDATOR N'S FL 60-0242 BRACKET, VALIDATOR SEAL 60-0243 SEAL, CLAMPING 60-0244 WEATHER SEAL, FOAM 60-0249 EMPTY LIGHT COVER 60-2219 BRACKET, VALIDATOR SUPPORT 61-2215 CABINET PREP ASSEMBLY 90-0142 SCREW, #8-32 X 1/4" 90-0143 SCREW, #8-32 X 1/4" 90-0248 THUMB SCREW, #8-32 X 3/8"

Internal Parts Diagram



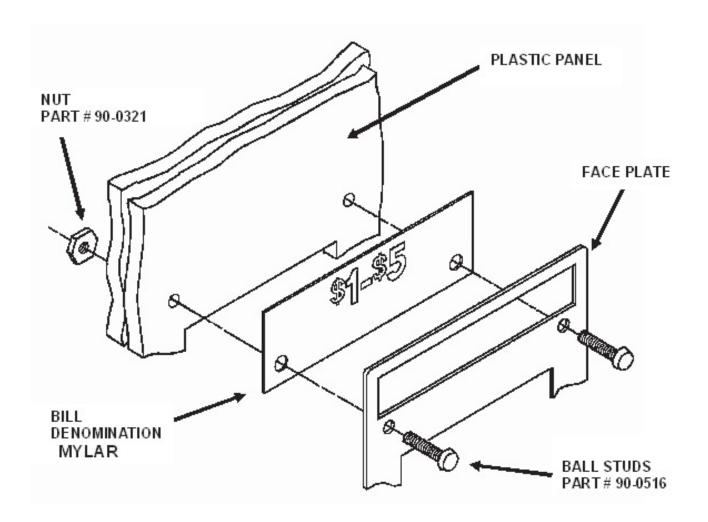
APPENDIX A

MAIN HARNESS PART #48-3132



APPENDIX B

BILL DENOMINATION MYLAR INSTALLATION INSTRUCTIONS



- 1. Loosen and remove the NUTS from the BALL STUDS.
- 2. Remove the BALL STUDS from the FACE PLATE.
- 3. Insert the BILL DENOMINATION MYLAR between the FACE PLATE and the PLASTIC PANEL until the holes in the BILL DENOMINATION MYLAR line up with the holes in the FACE PLATE.
- 4. Reinsert the BALL STUDS into the front of the FACE PLATE, through the BILL DENOMINATIN MYLAR and the PLASTIC PANEL.
- 5. Replace the NUTS on the BALL STUDS and tighten.

LIMITED WARRANTY AGREEMENT OF HAMILTON MANUFACTURING CORP.

Hamilton Manufacturing Corp., an Ohio Corporation, ("Seller") warrants to Purchaser that all new equipment shall be free from defects in material and factory workmanship for a period of one (1) year from the original shipping date. Hamilton Manufacturing Corp. further warrants if any part of said new equipment in Seller's sole opinion, requires replacement or repair due to a defect in material or factory workmanship during said period, Seller will repair or replace said new equipment. Purchaser's remedies and the liabilities and obligations of Seller herein shall be limited to repair or replacement of the equipment as Seller may choose, and Seller's obligation to remedy such defects shall not exceed the Purchaser's original cost for the equipment. Purchaser EXPRESSLY AGREES this is the EXCLUSIVE REMEDY under this warranty. There are no other express or implied warranties which extend beyond the face hereof. All warranty repair service must be performed by either a Factory Trained Service Representative or HAMILTON MANUFACTURING CORP., 1026 Hamilton Drive, Holland, Ohio 43528 PHONE (419) 867-4858 or (800) 837-5561, FAX (419) 867-4867.

The limited warranty for new equipment is conditioned upon the following:

- 1. The subject equipment has not, in the Seller's sole opinion, been subjected to: accident, abuse, misuse, vandalism, civil disobedience, riots, acts of God, natural disaster, acts of war or terrorism.
- 2. The Seller shall not be liable for any expense incurred by Purchaser incidental to the repair or replacement of equipment and Purchaser shall assume full responsibility for any freight or shipping charges.
- 3. The coverage of this warranty shall not extend to expendable parts.
- 4. Purchaser shall have a warranty registration card on file with Seller prior to any claim in order for warranty protection to apply.
- 5. No warranty coverage is applicable to any equipment used for currency other than that specified at the time of the purchase.
- 6. Seller expressly disclaims any warranty that counterfeit currency will not activate said equipment.
- 7. Seller expressly disclaims any warranty for any losses due to bill manipulation or theft or loss of cash under any circumstances.
- 8. Use of the equipment for anything other than its intended and designed use will void the Limited Warranty Agreement. Use of equipment for anything other than its intended and designed use includes, but is not limited to, downloading software/applications not certified by Seller such as e-mail, spyware, screen savers, viruses, worms, third party software, web search engines, cookies, spam, desktop applications, games, web surfing, etc.

Seller further warrants all repair or service work performed by a factory trained representative or Hamilton Manufacturing Corp. for a period of ninety (90) days from the date the repair or service work was performed. Purchaser's remedies and the liabilities and obligations of Seller herein shall be limited to repair or replacement of equipment as Seller may choose, and Seller's obligation to remedy such defects shall not exceed the Purchaser's depreciated value of the equipment. Purchaser EXPRESSLY AGREES this is an EXCLUSIVE REMEDY under this warranty. There are no other express or implied warranties on repair or service work performed by a factory trained representative or Hamilton Manufacturing Corp. which extend beyond the face hereof.

The limited warranty for repair and service work is conditioned upon the following:

- 1. The subject equipment has not, in the Seller's sole opinion, been subjected to: accident, abuse, misuse, vandalism, civil disobedience, riots, acts of God, natural disaster, acts of war or terrorism.
- 2. The Seller shall not be liable for any expense incurred by Purchaser incidental to the repair or replacement of equipment and Purchaser shall assume full responsibility for any freight or shipping charges.
- 3. The coverage of this warranty shall not extend to expendable parts.
- 4. Purchaser shall have a warranty registration card on file with Seller prior to any claim in order for warranty protection to apply.
- 5. No warranty coverage is applicable to any equipment used for currency other than that specified at the time of the purchase.
- 6. Seller expressly disclaims any warranty that counterfeit currency will not activate said equipment.
- 7. Seller expressly disclaims any warranty for any losses due to bill manipulation or theft or loss of cash under any circumstances.
- 8. No person or entity other than a factory trained representative or Hamilton Manufacturing Corp. has performed or attempted to perform the subject repair or service.
- 9. Using equipment which has been serviced or repaired for anything other than its intended or designed use such as downloading software applications not certified by Seller will void the Limited Warranty Agreement. This includes software/applications such as e-mail, spyware, screen savers, viruses, worms, third party software, web search engines, cookies, spam, desktop applications, games, web surfing, etc.

THIS AGREEMENT IS MADE WITH THE EXPRESS UNDERSTANDING THAT THERE ARE NO IMPLIED WARRANTIES THAT THE EQUIPMENT SHALL BE <u>MERCHANTABLE</u>, OR THAT THE GOODS SHALL BE <u>FIT FOR ANY PARTICULAR PURPOSE</u>. PURCHASER HEREBY ACKNOWLEDGES THAT IT IS NOT RELYING ON THE SELLER'S SKILL OR JUDGMENT TO SELECT OR FURNISH EQUIPMENT SUITABLE FOR ANY PARTICULAR PURPOSE AND THAT THERE ARE NO WARRANTIES WHICH EXTEND BEYOND THAT WHICH IS DESCRIBED HEREIN.

The Purchaser agrees that in no event will the Seller be liable for direct, indirect, or consequential damages or for injury resulting from any defective or non-conforming new, repaired or serviced equipment, or for any loss, damage or expense of any kind, including loss of profits, business interruption, loss of business information or other pecuniary loss arising in connection with this Limited Warranty Agreement, or with the use of, or inability to use the subject equipment regardless of Sellers knowledge of the possibility of the same.

Hamilton Manufacturing Corporation

1026 Hamilton Drive Holland, OH 43528

Sales Phone: (888) 723-4858 **Sales Fax:** (419) 867-4850

Customer Service Phone: (800) 837-5561 Customer Service Fax: (419) 867-4857

Parts Phone: (866) 835-1721 Parts Fax: (419) 867-4867

Website: http://www.hamiltonmfg.com

Email Addresses:

service@hamiltonmfg.com sales@hamiltonmfg.com parts@hamiltonmfg.com